Swegon INSIDE

Connect WISE system to Swegon INSIDE cloud to utilise our connected cloud services.

Connecting your WISE system

Guide to making your WISE system INSIDE Ready (INSIDE Ready | www.swegon.com)



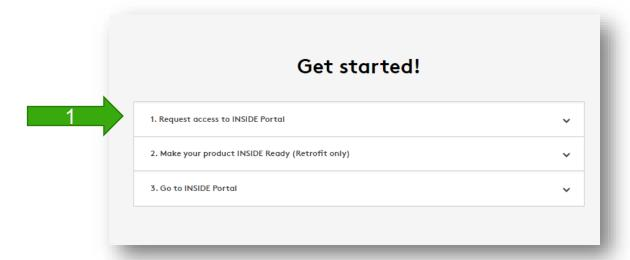
Make sure you have SW 1.150.1 or later (lowest recommended version: 1.180)

Swegon €	Time & date	SuperWISE software	
	Time & date	Software version	1.180
Overview	Software	CORE	
	Configuration	CU	
⁼⊺ੂ Tree		Director application TuneWISE	
♀ Plan	Communication	MICVIOL	
🔔 Alarm	Plan	Update Software	
Graph & Log	Plan configuration	Select file .zip / .wsz	
∠ Sequences	Sequence settings		
≔ Change log	BACnet		
Motes	Site		
	Units		
🗜 Function groups	Alarm		
	Parameter selection		
≣ Schedule	Fil		
□ Documentation	File manager		
🌣 Settings	Backup & restore		
<u>≰</u> ≛ Users	Reset		
	Language		



Request access to INSIDE Portal

- Go to <u>Swegon's webpage</u>
 - Software → Connected products
 - 1 Fill in form number 1 and click Submit



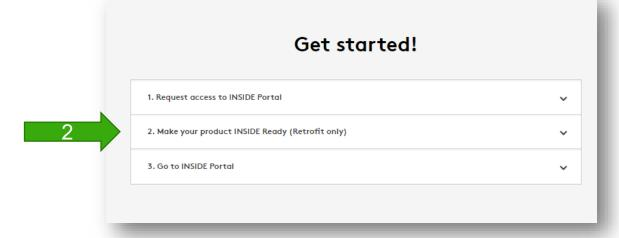
Get started!

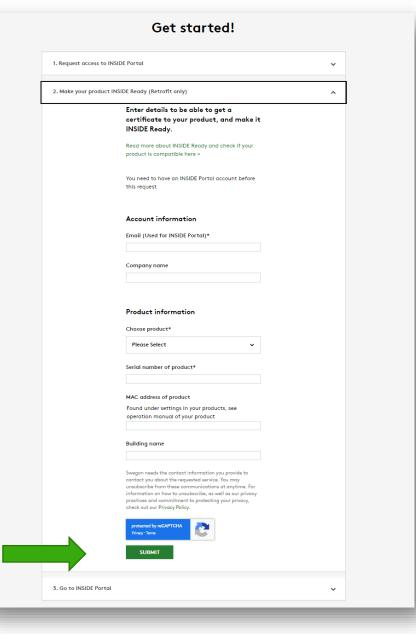
Request access to INS	IDE Portal	^
	Enter details below to request a login.	
	If you already have an account and wish to add a new product or building, please contact digitalservices@swegon.com	
	Account information	
	Email (will be used as username)*	
	First name*	
	Last name*	
	Company name*	
	Building and product information	
	Choose product*	
	Please Select 🗸	
	Serial number of product*	
	Building name*	
	Building address*	
	City*	
	Country*	
	Please Select	
	Swegon needs the contact information you provide to contact you about the requested service. You may unsubscribe from these communications at anytime. For information on how to unsubscribe, as well as our privacy practices and commitment to protecting your privacy, check	
	protected by reCAPTCHA Phacy - Terms	



Make your WISE system INSIDE Ready

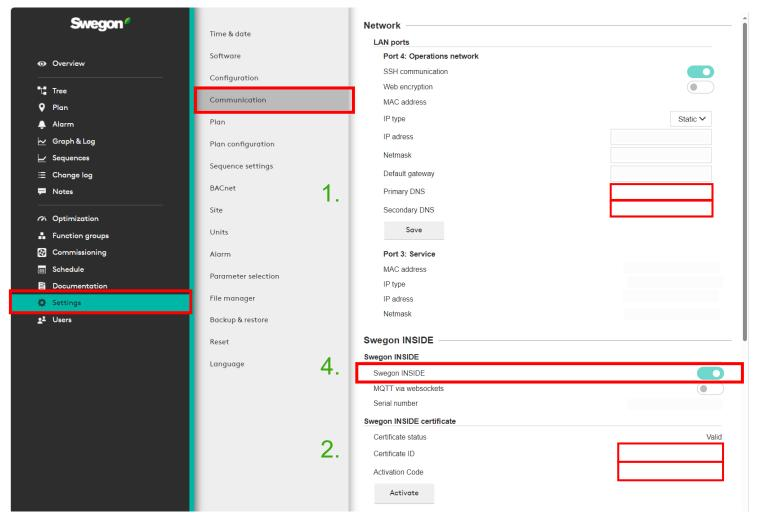
- Go to <u>Swegon's webpage</u>
 - Software → Connected products
 - 2 Fill in form number 2 and click Submit
 - Do not forget to enter the serial number/name of the WISE and the MAC address of the operating network (important).
 - Wait for email from Swegon with ID and activation code.







Make your WISE system INSIDE Ready



- 1. Make sure the DNS is filled in.
- 2. Fill in the Certificate ID and activation code. Click "Activate"
- 3. Restart SuperWISE
- 4. Activate Swegon INSIDE.

INSIDE Portal

INSIDE Portal is the platform for all connected Swegon products and the hub for Swegon's digital services.

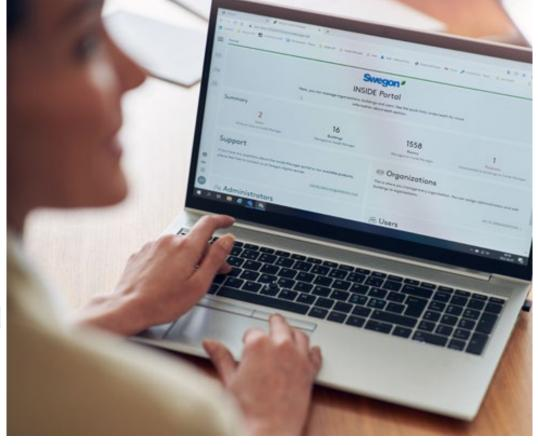


INSIDE Portal

Starting point for connected Swegon products

- Free of charge
- Overview of key parameters
 - System overview
 - Maximum and minimum temperature
 - Heating/cooling demand status
 - Occupancy rate
 - Active alarms
- Invite users to the INSIDE App

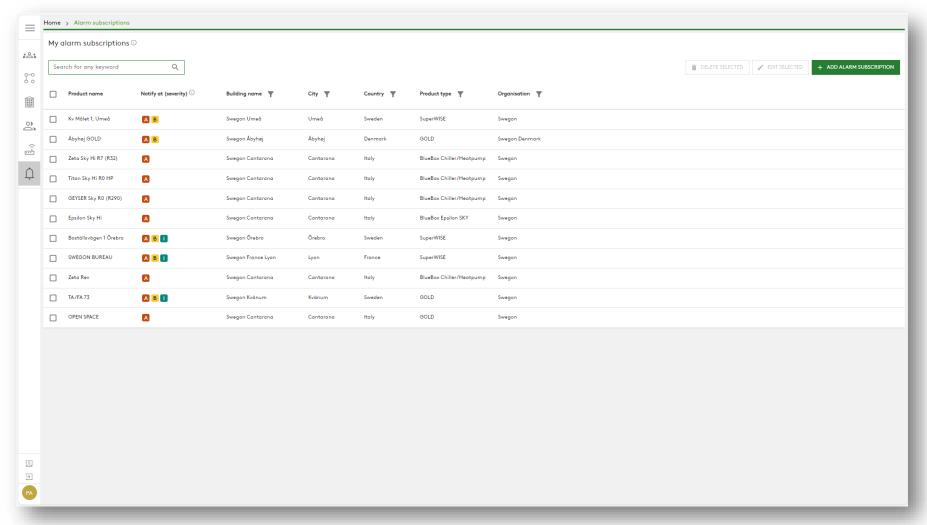






INSIDE Portal - Alarm subscriptions

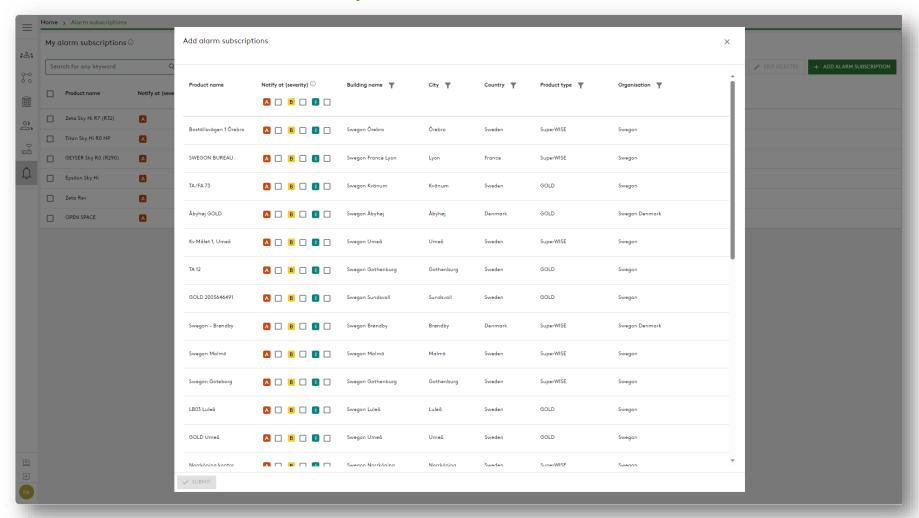
Get alarm notifications to your email from connected units





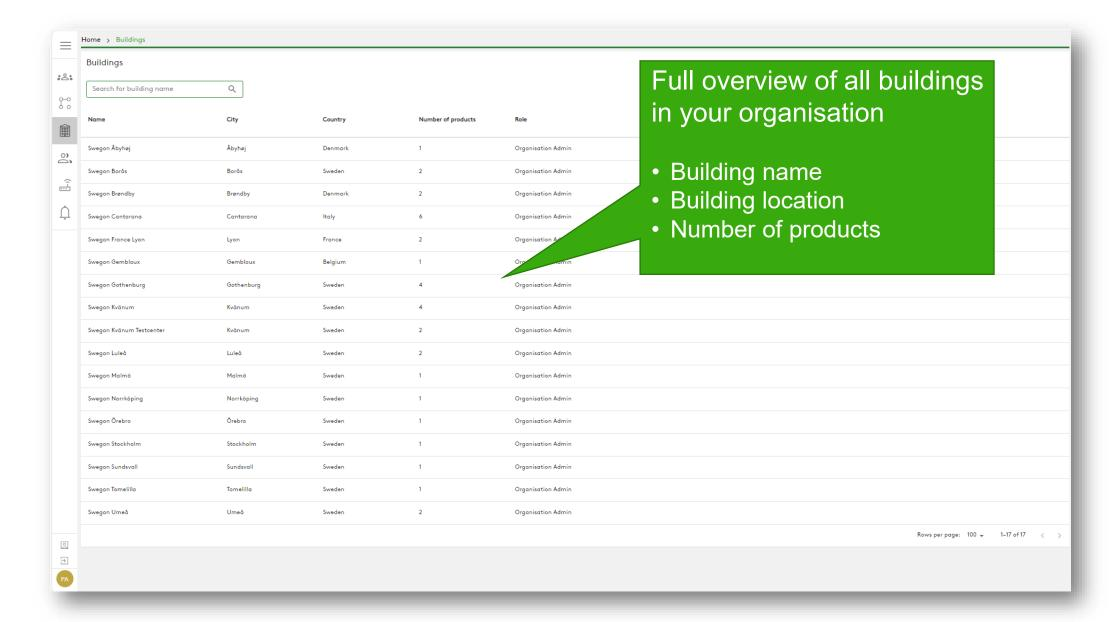
INSIDE Portal - Alarm subscriptions

Select which alerts you want to be notified of via email



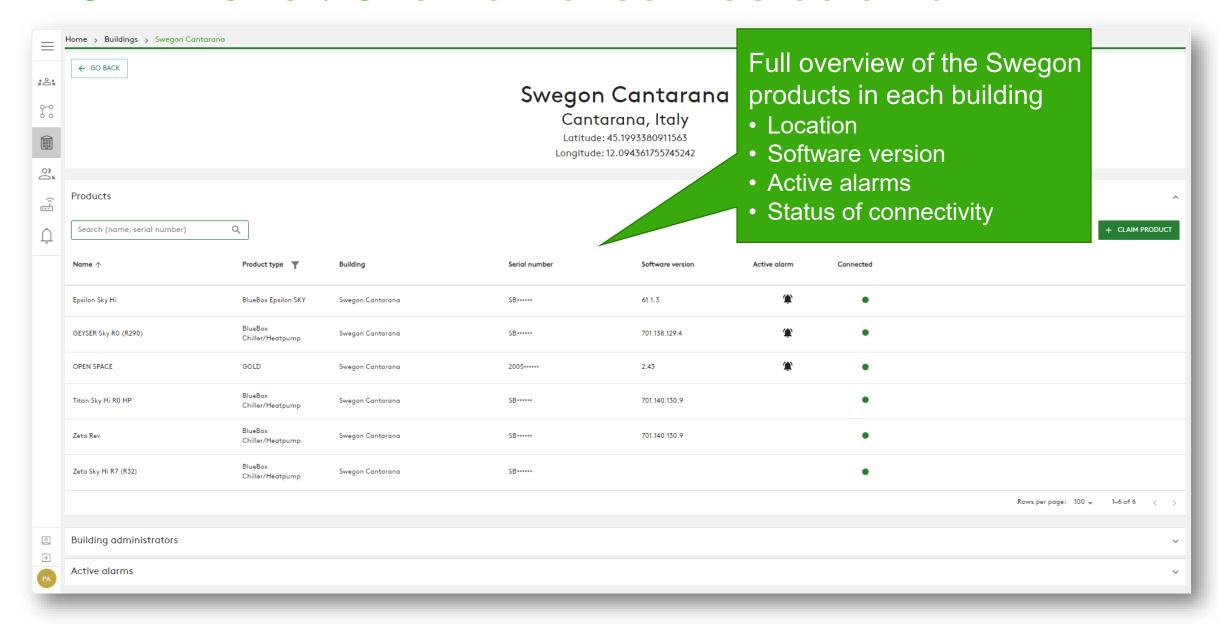
Swegon

INSIDE Portal: Overview of connected units



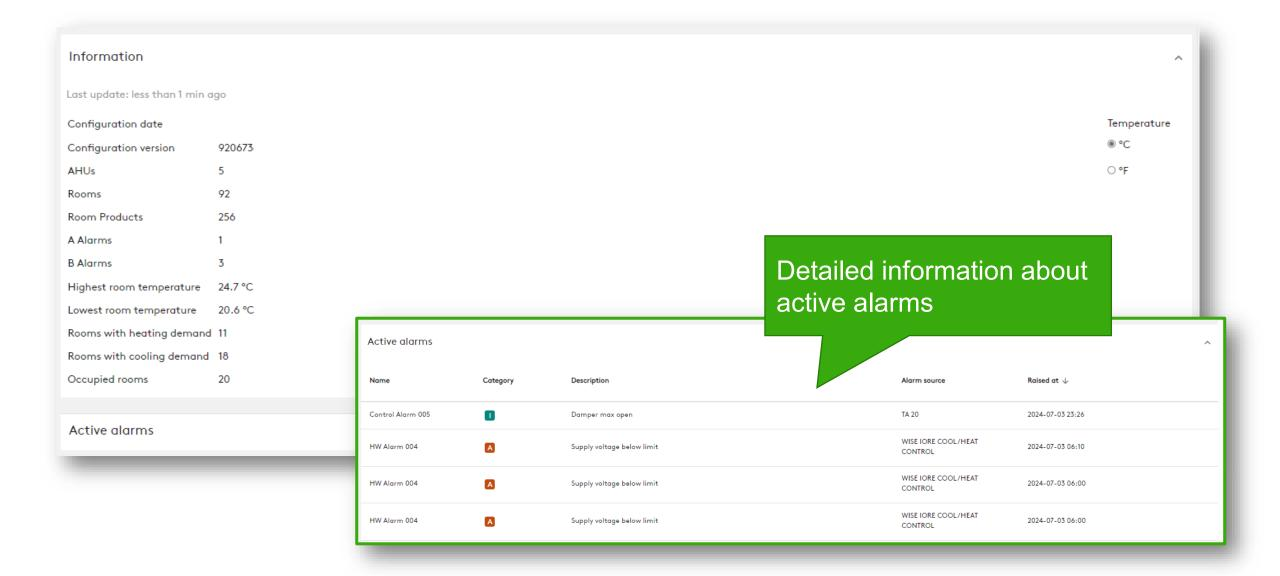
INSIDE Portal: Overview of connected units





INSIDE Portal: Monitor performance



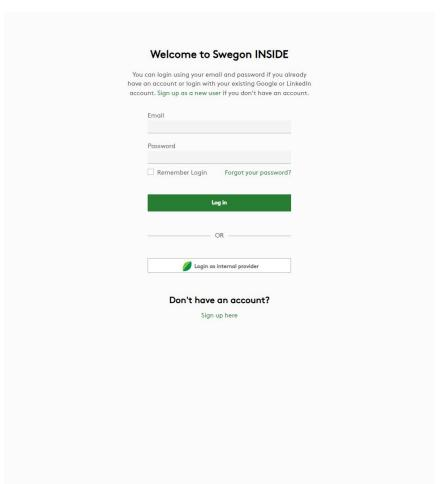




INSIDE Portal Log in to the INSIDE Portal here: <u>Swegon INSIDE</u> Portal

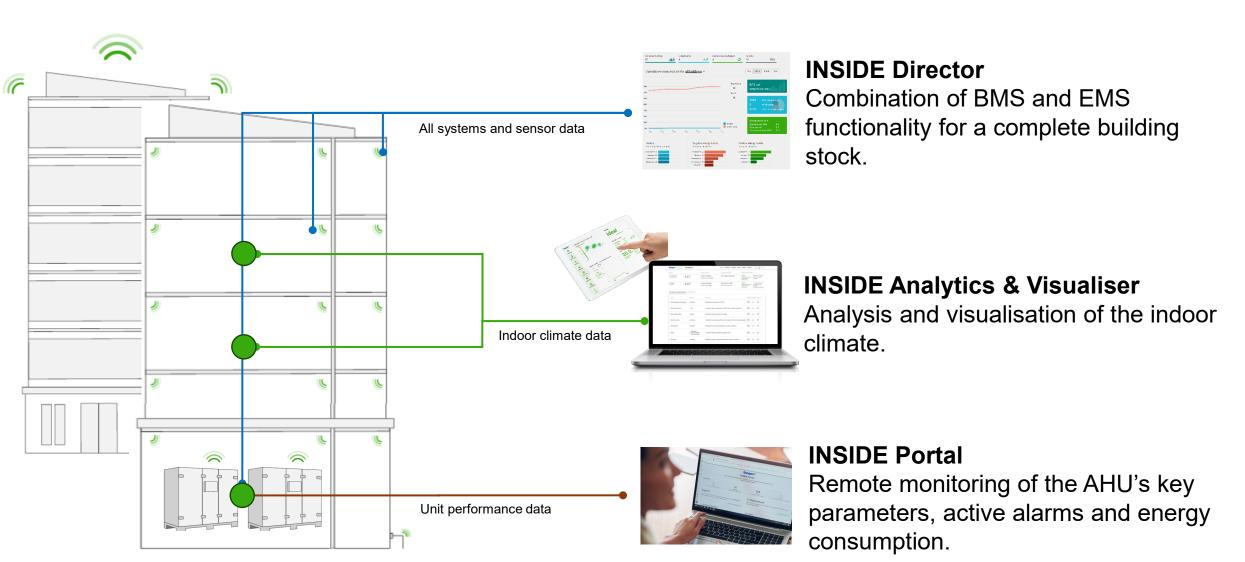
Feel good **inside**





Digital services









Feel good **inside**

